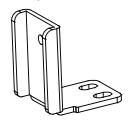
Illustration for led panel light installation

----Recessed

Material composition

x6 pcs



L shape Bracket



Spring Hanger

x12 pcs

x6 pcs

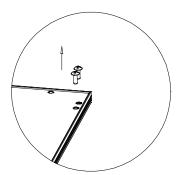


M3*8.5 **screw**

M3*6.5 screw

Installation

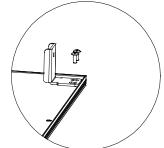
Remove the original screws of this positions




Connect the L shape Bracket and Spring hanger by M3*6.5 screw



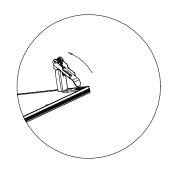
Fix the L shaper bracket with M3*8.5 self-tapping screws

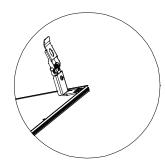


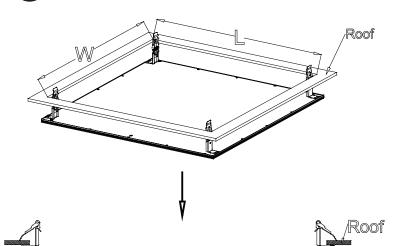
Stretch the four spring hangers and insert onto the backside of roof



(5) Completed







size of panel (mm)	L*W(mm) Mounting Dimensions
295*1195	267*1167